

PRESENTATION TO THE ILLINOIS BOARD OF HIGHER EDUCATION APRIL 1, 2008

The High Cost of Efficiency Or

Appropriate Investment in the State's Intellectual Infrastructure

Many claim that Higher Education should be

ECONOMICALLY EFFICIENT

IT'S THE ECONOMY

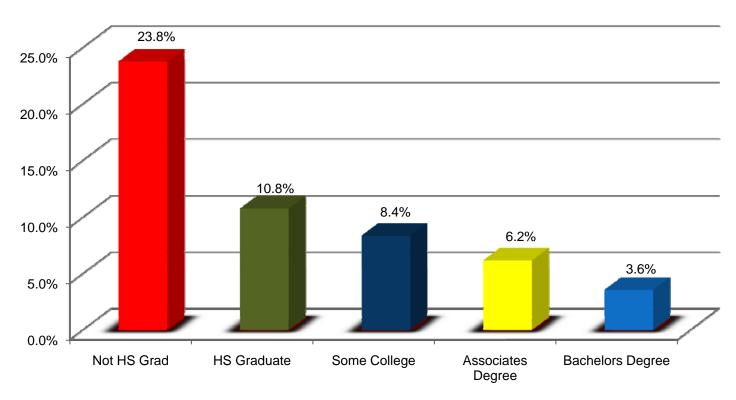
It is universally acknowledged that a community without quality educational institutions is a model for economic and social decay.

Utopia

The simulation game Utopia anticipates that without a competent education system the technical infrastructure of a community—subways, sewer systems, telephones, etc.—will fail on a daily basis.

Percentage of Individuals Ages 25 and Older Living in Households in Poverty, by Education Level, 2005

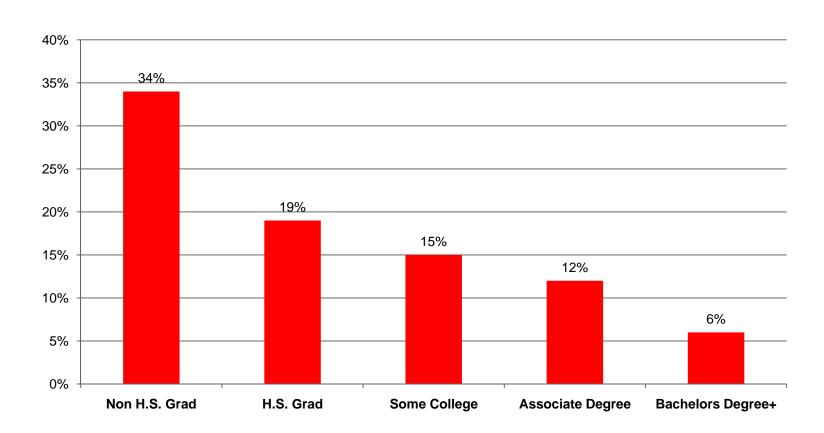
Source-The College Board



Percentage of Individuals Ages 25 and Older Living in Households That Participated in Public Assistance Programs, by Education Level, 2005

Source- The College Board'

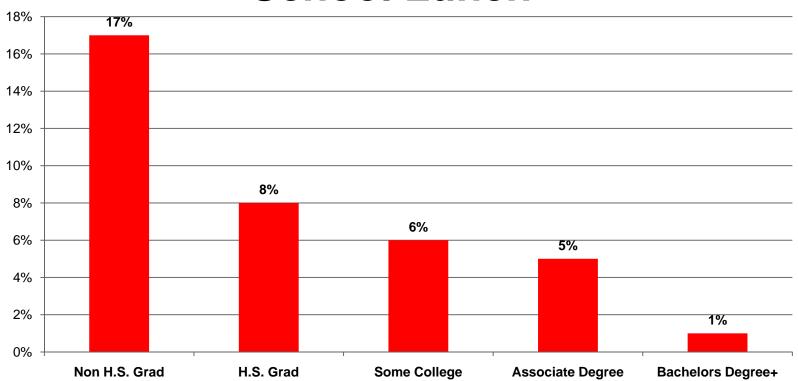
Medicaid



Percentage of Individuals Ages 25 and Older Living in Households That Participated in Public Assistance Programs, by Education Level, 2005

Source- The College Board'

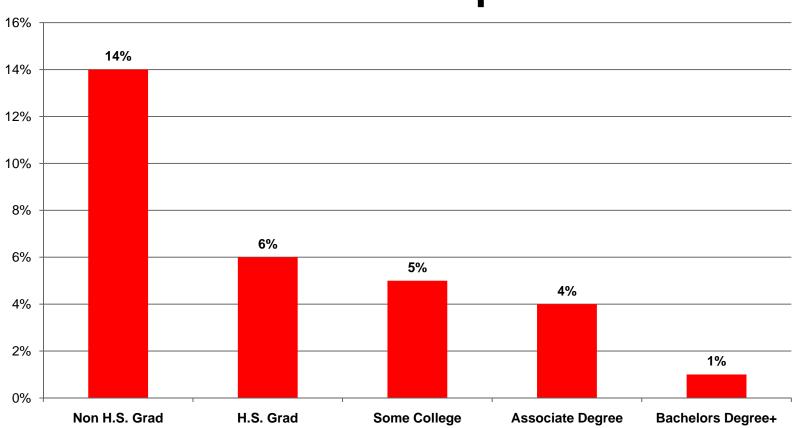
School Lunch



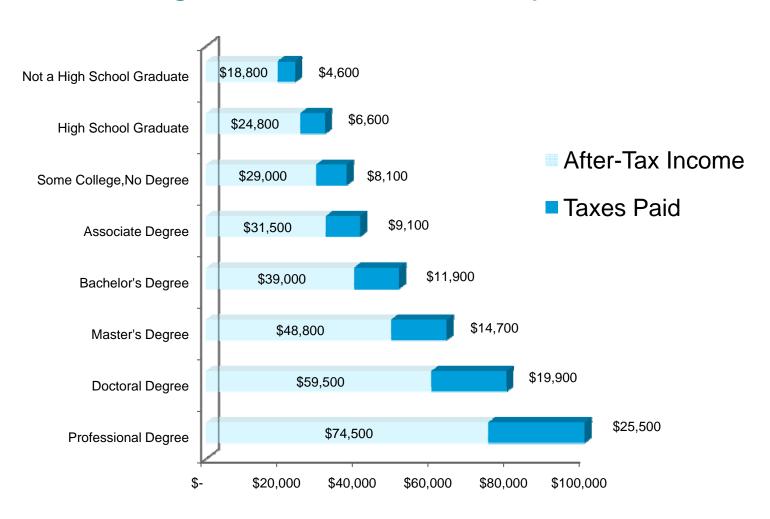
Percentage of Individuals Ages 25 and Older Living in Households That Participated in Public Assistance Programs, by Education Level, 2005

Source- The College Board

Food Stamps



Earning and Taxes Paid by Education level



OXFORD

Education and Development

Measuring the Social Benefits

Walter W. McMahon

Copyrighted material

Per Capita Social Benefits of Higher Education

| D | 4 • | 4 • |
|----------|--------|---------|
| Demod | rati | 7ation |
| |)ı alı | Lativii |

Human Rights

Political Stability

Life Expectancy (Net)

Lower Crime Rates

Lower Health Costs

Other

Total Annual Value

\$1,662

\$ 3,059

\$ 6,429

\$1,082

\$5,347

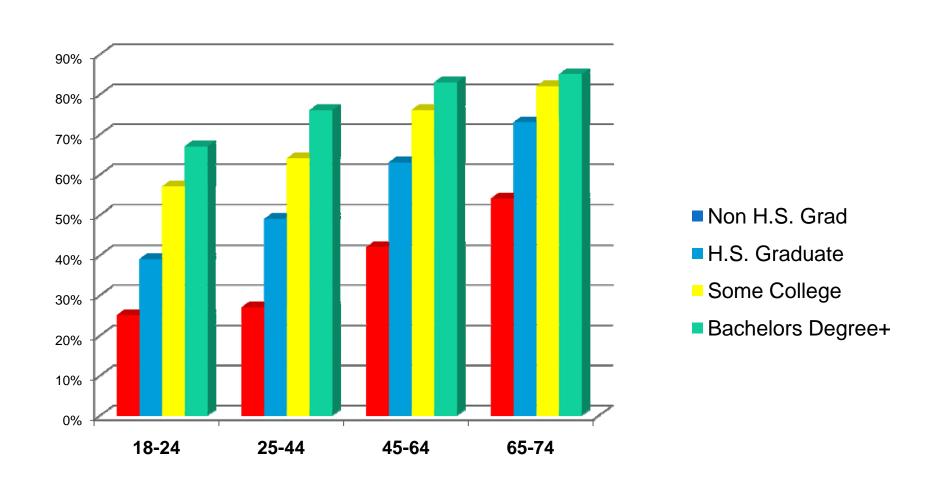
\$ 6,813

\$ 510

\$<u>24,902</u>

Percentage of U.S. Citizens Ages 25 and Older Who Voted, by Age and Education Level, 2004

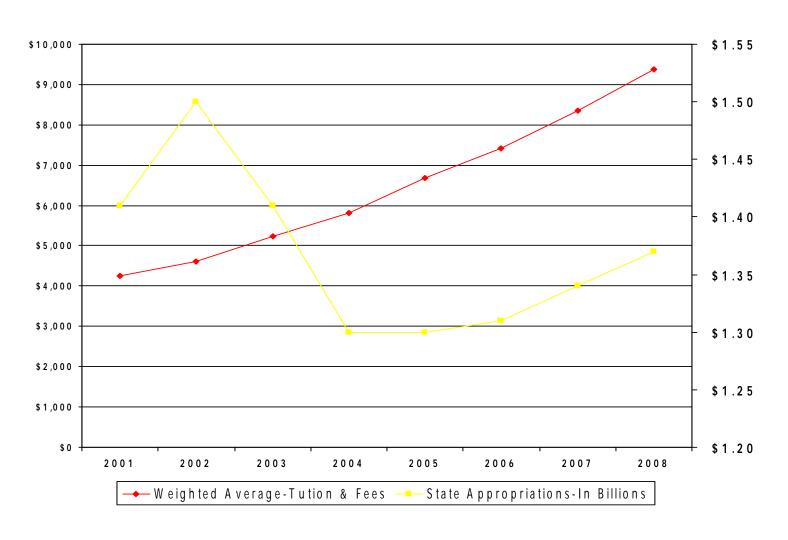
Source-College Board



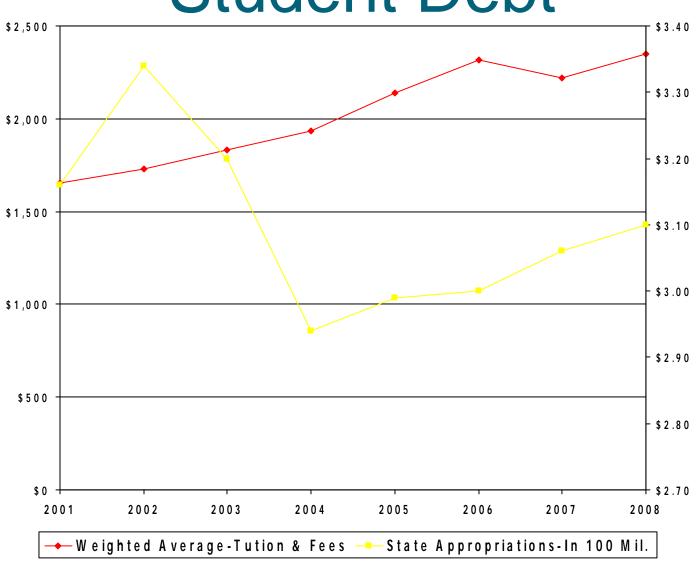
Higher Education is less and less affordable because students are being asked to pay not only for the cost of instruction but also for:

- New buildings
- Building maintenance
- Increased support costs

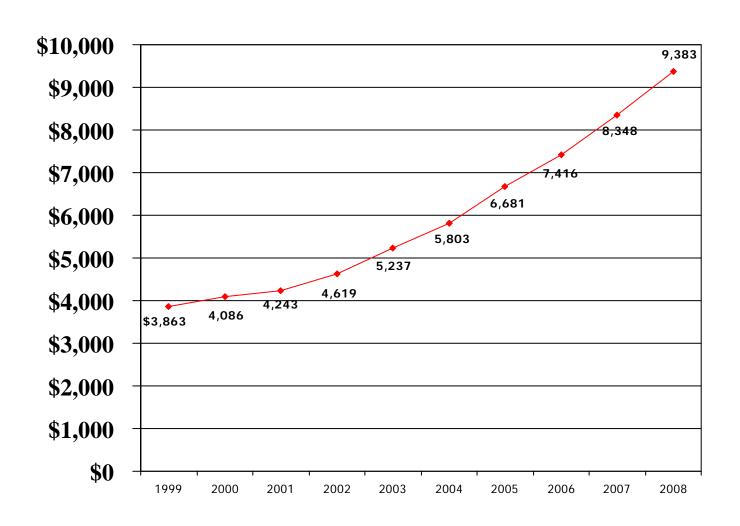
Student Debt



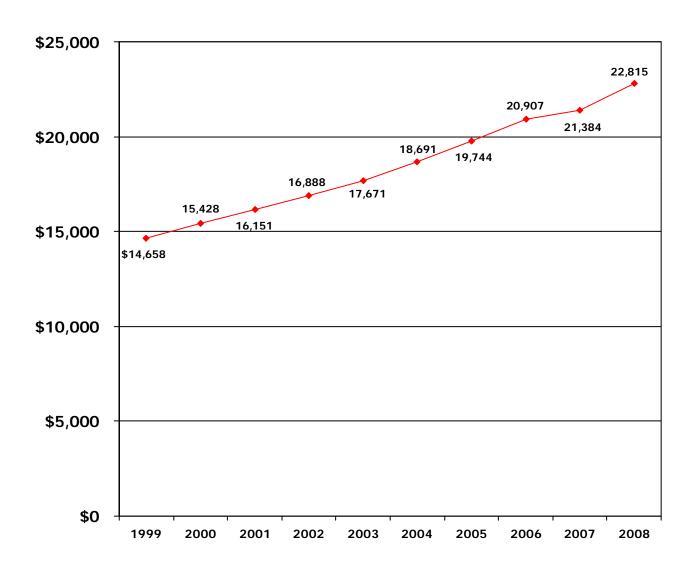
Student Debt



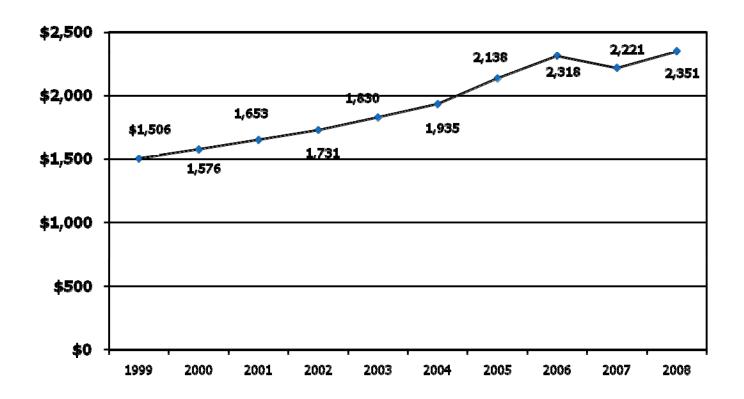
Weighted Average Tuition & Fees-Public Universities-Entering Students



Weighted Average Tuition & Fees-Independents



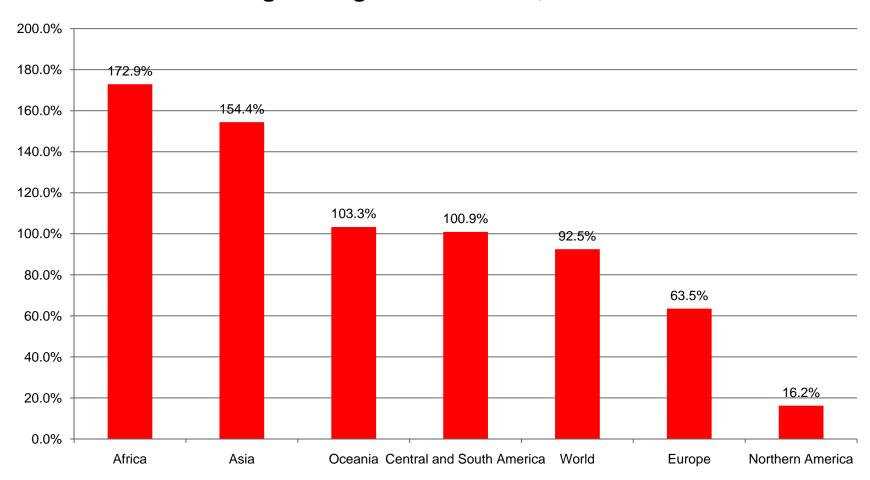
Weighted Average Tuition & Fees-Community Colleges



Intellectual Infrastructure

World Education

Percentage change in enrollment, 1990 to 2004

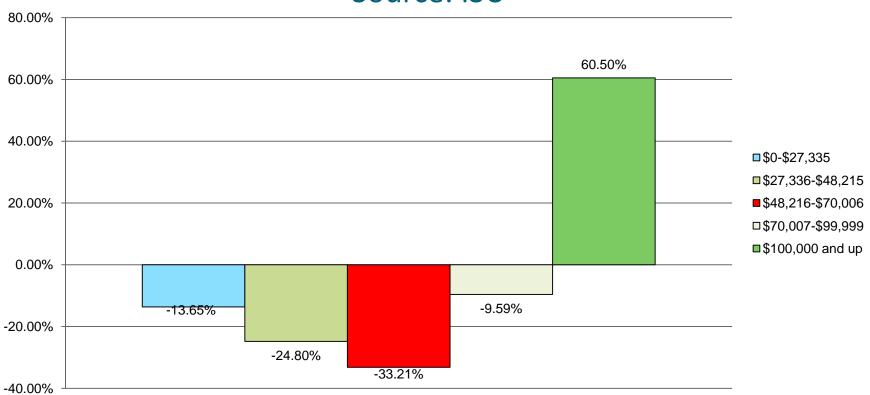


Source: National Center for Education Statistics, U.S. Department of Education

Enrollments by Family Income

Percent Change in Enrolled Dependent Freshman Aid Applicants from FY2002 to FY2007

Source: ISU



McMahon

State investment is not only appropriate but necessary

State investment in higher education returns at rates far in excess of 10% (Long term return is 35%)

Recommendations

Georgia's Hope Scholarship

- All tuition and fees for the state's top students
- Powerful financial incentive to keep students in state

South Carolina Teacher Loan Program

- Low-paying socially valuable professions
- Teach in an area of critical need –
 loan is cancelled

NEW YORK STATE PLAN

- Higher education endowment
- Need-based scholarships
- •Financial resources grow as tuitions grow

ILLINOIS cannot afford chronic underinvestment in higher education.